

# "Using Colours and Paint your Service" A Roadmap for Digitising Business-Services – Part III


This document provides insight into the development of new (or changed) service in the a digital business, where services, underpinned by technology supports a more business, customer facing transaction.

> By Dr. Helmut Steigele Director Central Europe Fox IT



# Summary

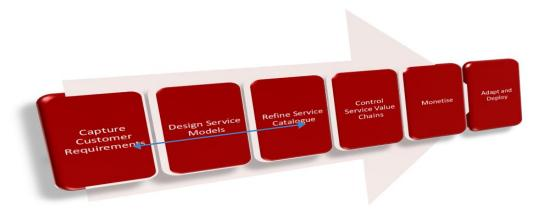
If you want to create impressive works of art – you shold do it like William Turner. He used impressive colours, canvases and finely tuned inspiration!



ue Rigi – Joseph Mallord William Turner painted in Switzerland 1842

If you need to design viable, sustainable and valued digital services you'll need the same ingredients – with reactive environment and collective inspiration!

To close the gap between capturing the customer's requirements at the beginning of a service design cycle to the development of a service definition as part of your service catalogue, there's one key consideration.



Pic1: Service Design Thinking Flow

How do we simulate, design and develop, and articulate our digital services, which ultimately guarantee a seamless end-to-end information and process flow (from customer demand to delivery and support)?

Overall value should be through stakeholder acceptance, financial success and operational benefits. The challenge for many of our customers is that the official literature on IT Service Management (ITSM) s itself both rigid and fragmented. Related to our analogy, we have the ingredients within the ITIL framework and building services to meet the customer demands and is continuously challenged by business and operational inhibitors (change management, supplier management, finance management etc.)

<sup>©</sup> Fox IT SM Limited



# Navigating the design process by using a Service Design 'Canvas'

It was during a recent service architecture workshop that a customer asked me:

"Is there a dedicated service design process within ITIL Literature, that we can use to assure seamless information and process flow for our users?"

My answer was this:

Academically, the ITIL framework itself offers a collection of process recommendations, which include the aspects of sustainable service offerings and service design.

These recommendations are subsequently translated in a service design project (covered by the design coordination process). This design process itself does not exist in a formalised representation within the ITIL literature! It is a skill that is learnt through experienced practitioners in their roles in developing and improving ITSM environments.

We have the ingredients, but no prescriptive process within the framework for the service design. However at this point, we should point out that this is an ongoing theme of the ITIL framework. It is a framework on which our improvement activities are based in the design and development process – it is not a set of tools and templates that can be directly implemented or followed.

To ensure that we continue to have happy customers (or focus on making them happier) and to deliver services that meet the anticipated (and promised) benefits we need to utilise a Service Design Canvas.

This idea isn't new. Other industries that practice regular design processes and business modelling have been using this approach for years and has created a new wave of innovation in design thinking.



The activities in the Service Design Canvas approach.

#### • Build the Value Proposition

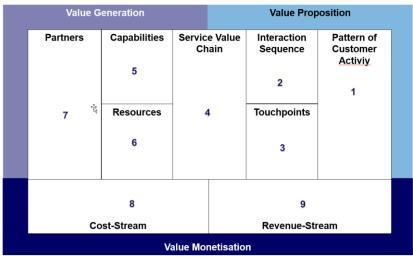
- Analyse your customer's activity and isolate potential customer problems aligned to their requirements – Describe this demand and the potential solution you would offer
- Test the initial model of the solutions. How does the customer view the solution and it's fit?
- Isolate specific touch-points between you and your customer along the whole service lifecycle (for example: search – find – request – book – invoice – inform – update renew or finish)
- Prioritise potential service features (using Kano Model or Benefit Profiling)
- Define specific service features and service levels

#### • Assure Value Generation

- Think about your target capabilities for the service (managing, processing, skill-setting and saving knowhow and support services for the related target service).
- Plan and specify your service resources (headcount, infrastructure, software, capital)
- Assure a sustainable relation to service critical suppliers (partners)

#### • Build the Case and monetise your Service

- Isolate your cost drivers and cost streams
- o Identify risks and impact of the solution design?
- Setup revenue streams



Pic2: Service Design Canvas



Reviewing this activity chain, which incorporates the elements of the ITIL framework (particularly service strategy), we'll notice that there is now a tangible workflow for the Service Design process itself – enhanced by logical answers to the "why" and the "how" of the solution to the customer requirements.

This approach is a great starting point in the approach of 'design thinking' and provides a practical way to define digital entry points to the design of existing and new service models.

From this stage, further activities are required in describing the offering and the operational or executional model of the new or changed service. From here, we need to define how we move this service from it's design state into an articulated service definition which can be used by the solution architects?



### Using the Canvas for defining the service in your service catalogue

Before starting with service definitions, we need to think about the structure of the service catalogue:

The official definition of the service catalogue is: "A database or structured document with information about all live IT services, including those available for deployment. The service catalogue is part of the service portfolio and contains information about two types of IT service: customer-facing services that are visible to the business; and supporting services required by the service provider to deliver customer facing services." (Ref: AXELOS, ITIL®-Glossary)

The crucial term in this definition is 'structure'. The structure determines the usability of he service design, it's fit in the service catalogue and how we can accelerate the development and support the end-to-end service lifecycle:

By using the canvas below, we can create the service definition aligned to the structure of the service catalogue.

Value Generation				Value Proposition			
	Supporting Suppliers	Supporting Services	What is offered (Feature	Where can you access	What customer issue is		
		5	Catalogue)	2	solved 1		
	7	Supporting Resources	4	Ordering, Billing, Supporting, Updates			
		6		3			
	8						
	Compensation						
Value Monetisation							

Pic3: Service Definition Canvas



We've followed this model with a real life example of the booking service for an airline (a facility via a mobile application or company website):

- What customer issues to be solved?
  - Referred to a specific activity flow of customer (i.e. booking a flight)
  - Showing the utility and warranty aspects of the whole service offered
  - Potential customer benefits
- Where can the end customer access the service?
  - Through the company's website / portal
  - Self service terminal at the airport
  - Using a Smart Phone or tablet
- Ordering, Billing and Support (including application and portal updates)
  - User registration process before granting access to the service
  - Dispatch, Confirmation of Booking, Itinerary
  - Support contact and Facilities procedures
  - Billing Procedures for booked tickets
- Service Features
  - Airline and flight search function
  - Booking of flights
  - Modifying Flight Credentials / selection
  - Reserving Seats, Extra Meals, Extra Services
  - Smart Boarding Support
  - o Rent a car etc.
  - Requesting Support



### • Supporting Services

- Service Governance (for policy and governance settings)
- Service Management (planning and service changes)
- Service desk (Supporting Users)
- Big Data Operations for on-going management and design
- o Application, Self Service terminals and portal maintenance
- Infrastructure Operations etc.

#### • Supporting Resources

- o Budget
- Support and Operations Resources
- o Development and Maintenance Resources
- Application management and maintenance
- o Infrastructure support, Buildings, Energy
- Supporting Suppliers and Contracts
  - Contracts between internal customers of the provider (OLA)
  - o All underpinning contracts to be aligned together
- Financial Transactions
  - o Accounting and billing procedures for the service itself
  - Charging and accounting procedures for supporting services and suppliers

This approach all the elements in the design, transition and operation phases of the service with an industrialised approach. i.e IT operating at the business level.



Every activity above is defined as a dataset (a component list of specified output objects)

What customer issue is solved?	Preparing the "Pitch"	
<ul> <li>Referred to a specific activity flow of</li> </ul>	On what issue	
customer (for ex. Booking a flight)		
<ul> <li>Showing there utility and warranty</li> </ul>	What gain and what pain	
aspects of the whole service offered	relieve for the user	
<ul> <li>Stating a desired customer outcome</li> </ul>	What is delivered	
(like a jingle or pitch)		
Where the user accesses the service?	Establishing "Touch-points"	
	and Touch-point related	
	resources	
Booking portal	User Interface Design	
<ul> <li>Self service station at airport</li> </ul>	Self service station –	
	capacity and location plan	
<ul> <li>Android, Apple and Microsoft-based</li> </ul>	User Relationship	
Tablets and Smart Phones	Management	
Ordering, Billing, Support and Application	Planning the "Pre- and	
Updates	Post-Service-Procedures	
	and Resources"	
<ul> <li>Registration Flow before granting</li> </ul>	Access-Management-Flow	
service access		
<ul> <li>Information Flow to User</li> </ul>	Event-Management-Flow to	
	Customer	
Update Procedures	Standard-Change and	
	Standard-Release-Flow	
<ul> <li>Support Hotlines and Facilities</li> </ul>	Support-Procedures	
<ul> <li>Billing Procedures for booked tickets</li> </ul>	Billing- and Reporting	
	Procedures	
Service Features	Planning Resources and	
	Procedures for the Service	
	itself	
Searching Flights	Digitised Request	
Booking Flights	Digitised Request	
Modifying Flight Credentials	Digitised Request	
Reserving Seats, Extra Meals, Extra	Digitised Request	
Services		
Smart Boarding Support	Digitised Request	
Rent a car etc.	Digitised Request	
Requesting Support	Digitised Request	



Supporting Services	Planning Resources and
Supporting Services	Procedures for the Service
	itself
Service Governance (for Policy and	Supporting Service
Governance-Setting)	
<ul> <li>Service Management (Planning and Adapting Service)</li> </ul>	Supporting Service
Servicedesk (Supporting Users)	Supporting Service
Big Data Operations	Supporting Service
App-Maintainance on App, Self	Supporting Service
Service Stations and Web-Interface	
Platform Operations etc.	Supporting Service
Supporting Resources	Planning Resources and
	Procedures for the Service
	Management
Budget	Planning operations
	budget, setting up
	accounting structures
<ul> <li>Support and Operations Resources</li> </ul>	Planning support related
	availability, capacity and
	headcount
Development and Maintenance	Planning technology
Resources	related availability, capacity
Anglianting	and headcount
Applications	Planning configurations
	and architecture building
	blocks
<ul> <li>Infrastructure, Facilities</li> </ul>	Planning configurations and architecture building
	blocks
Skills	Planning Skills for Service
	Execution
Supporting Suppliers and Contracts	Planning Resources and
	Procedures for the Supplier
	relations
All underpinning contracts to be	Aligning supplier
aligned together	categories and contracts
Compensation	Assuring Financials for the
Compensation	service itself
Charging and Accounting Procedures	Procedures and Reporting-
for supporting services and suppliers	Flows
Accounting and Billing Sequence and	Procedures and Reporting-
Billing Procedures for the service itself	Flows
	. 10110



## **Final recommendations**

Through the Service Design process, rather like William Turner, we have used the ingredients at hand (ITIL framework) towards meeting best practice. We have tackled the steps along the 'what', described through this canvas approach the "how" and by virtue of the structure aspects of the 'why'.

However there is one major advantage to this method. By using the canvas we clearly make a departure from the legacy IT-Service management model and towards the field of 'Service management' more applicable in an era of digitisation (see our paper titled Enabling IT Service Transformation in a Digital Age). A world where all services converge and IT is no longer disparate function but an integrated, (end) customer focused part of the business and associated business processes.

### Takeaways:

- Use a canvas approach, when you discuss and plan with the "business"
- Think about all best practices we already have described within the ITIL-books
- Setup your service, as far it is possible with solution building blocks

### Last word:

How to control services with the solution building block approach will be described in the next article.



About Fox IT

Fox IT® has been a leading Information Technology Service Management (ITSM) and governance business for over 30 years.

We provide a range of practical and effective consultancy solutions designed to create agile, proactive, responsive IT organisations providing excellent IT services in alignment with our clients' goals to support and drive continuous business innovation.

We achieve this by empowering your people with best practice training, developing and implementing the right operational processes and using properly configured and integrated tools to enable IT Services transformation.

To discuss how we can assist you in transforming your IT services please call us now on +44 (0) 333 202 1018.

Facebook: <u>www.facebook.com/FoxIT.ITSM</u> Twitter: @FoxIT\_ITSM LinkedIn Company Page: <u>www.linkedin.com/company/fox-it</u> LinkedIn Group: <u>https://www.linkedin.com/groups/Fox-IT-ITSM-Today-7456241/about</u>